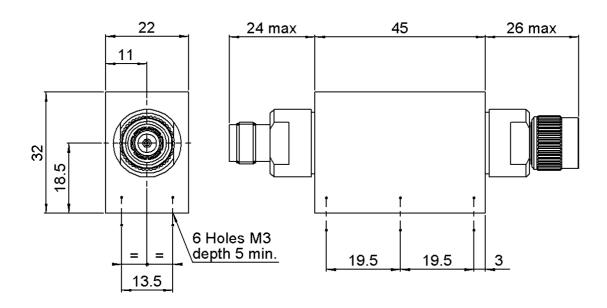
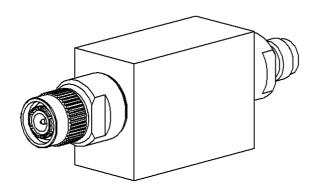
# TNC ATTENUATOR 30 DB 4 GHZ 30W

R417.630.130

Series : **ATTENUATOR** 





All dimensions are in mm.



COMPONENTS	MATERIALS	PLATING(μm)
BODY MALE CENTER CONTACT FEMALE CENTER CONTACT OUTER CONTACT INSULATOR	STAINLESS STEEL BERYLLIUM COPPER BERYLLIUM COPPER PTFE	PASSIVATED GOLD 1.3 OVER NICKEL2 GOLD 1.3 OVER NICKEL2
GASKET SUBSTRATE RESISTOR OTHERS PARTS	SILICONE RUBBER ALUMINA THICK FILM ALUMINIUM	BLACK ANODIZATION

Issue: 0843 A

In the effort to improve our products, we reserve the right to make changes judged to be necessary.



## TNC ATTENUATOR 30 DB 4 GHZ 30W

R417.630.130

Series: ATTENUATOR

#### **ELECTRICAL CHARACTERISTICS**

Frequency (GHz)	DC - 1	1 - 2	2 - 4
V.S.W.R (≤)	1.10	1.20	1.35
Deviation(±dB)	0.8	0.8	0.8

Operating Frequency Range	DC - 4	GHz
Impedance	50	Ω
Nominal Attenuation	30	dB
Peak power at 25°C (1µs, 1‰)	5000	W
Average power at 25°C		W (Free Air Cooled)
	30	W (Conduction Cooled)
For conduction cooling, a plate 500 cm <sup>2</sup> x 3 mm(78 sq in*1/8) min, is required		

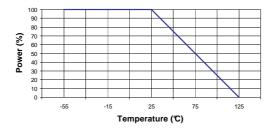
#### **MECHANICAL CHARACTERISTICS**

Connectors	TNC	Male Female	MIL-C 39012
Weight	139,3400 g		

#### **ENVIRONMENTAL CHARACTERISTICS**

Operating temperature range	-55 /+125 °C
Storage temperature range	-55 /+125 °C

#### Power derating Versus temperature



### **SPECIFICATION**

### **OTHER CHARACTERISTICS**

